

GOVERNMENT OF KARNATAKA

DEPARTMENT OF HEALTH & FAMILY WELFARE

COVID-19

MEDIA BULLETIN

DATE: 13.02.2023

The first case of Corona Virus infection, which has caused a pandemic resulting in catastrophic health implications and human miseries throughout the globe, was detected in state on 08.03.2020. It was a case of international traveler returning to Bengaluru Urban.

A robust surveillance system with elaborate contingency plan is in place for limiting the spread of the disease.

In the fight against COVID-19 pandemic an effective intervention in the form of COVID vaccination has been implemented in Karnataka since January 16th 2021 as per Government of India operational guidelines.

The state is addressing the ongoing challenge of COVID 19 through the 5 pillars of Management i.e., "Test- Track- Treat- Vaccinate and Adherence to COVID Appropriate Behaviour".

1	Today's Discharges	23
2	Total Discharges	4032774
3	Today's Tests Conducted	1612
4	Total Tests Conducted	70083224
5	New Cases Reported Today (12.02.2023, 00:00 to 23:59)	19
6	Total Active Cases	133
7	Today's Deaths Reported	0
8	Total Covid Deaths	40267
9	Total Positive Cases	4073216
10	Positivity Rate for the day (12.02.2023, 00:00 to 23:59)	1.17%
11	Weekly Total Positivity Rate [#]	0.52%
12	Case Fatality Rate (CFR) for the day (12.02.2023, 00:00 to 23:59)	0.00
13	Weekly Case Fatality Rate [#]	0.00

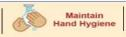
From 07-02-2023 to 13-02-2023

		CUMULA	ATIVE					
SI. No	Intl Airport		Result Recived	Positive Reports	Positive (Feb - 2023)	Positive since 2020		
1	Bengaluru	32	6598	149	141	0	05	3616
2	Managaluru	7	813	19	0	0	0	678

	Particulars	Cumulative
Α	Total Passengers screened at Air ports	2389051
В	Total Passengers tested at Airports	73648

Date: 13-02-2023







COVID-19 Vaccination coverage report as on 13.02.2023 (3:30 PM) Source: CoWIN Portal district wise report							
	Day 758 (till 3:30 PM)	Cumulative (16.01.2021 to 13.02.2023)					
Achievement of HCW 1st dose	o	766653					
Achievement of HCW 2nd dose	O	767122					
Achievement of HCW Precaution Dose	2	545171					
Achievement of FLW 1st dose	0	946409					
Achievement of FLW 2nd dose	O	949615					
Achievement of FLW Precaution Dose	3	610649					
Achievement of 12-14 years 1st dose	О	2325096					
Achievement of 12-14 years 2nd dose	1	2150558					
Achievement of 15-17 years 1st dose	О	2816374					
Achievement of 15-17 years 2nd dose	2	2719771					
Achievement of 18-44 years 1st dose	5	29396209					
Achievement of 18-44 years 2nd dose	13	29575652					
Achievement of 44-59yrs 1st dose	1	11601213					
Achievement of 44-59yrs 2nd dose	1	11776571					
Achievement of above 60 years 1st dose	1	7321545					
Achievement of above 60 years 2nd dose	0	7450828					
Achievement of 18+ years Precaution Dose	18	6711021					
Achievement of 60+ years Precaution Dose	1	3711173					
Achievement of > 45 years 1st dose	2	18922758					
Achievement of > 45 years 2nd dose	1	19227399					
Total 1st dose administered	7	55173499					
Total 2nd dose administered	17	55390117					
Total Precaution Doses administered	24	11578014					
Total Achievement	48	122141630					
Severe AEFIs	0	2					
Serious AEFIs	0	23					

LABORATORY DATA

Test done details -12-02-2023

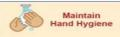
Date	Rapid Antigen Detection Test	RT PCR & Other methods	Total Test
Today	518	1094	1612
Cumulative Total (For 2023 till today)	118712	233964	352676
Cumulative Total (For 2022)	3165442	9977684	13143126
Cumulative Total (For year 2021)	6954678	35436679	42391357
Cumulative Total (for year 2020)	3726803	10469262	14196065
Cumulative Total (Tilldate)	13965635	56117589	70083224

	Genome Sequencing COVID -19 Variants identified till date.								
SI.	VoC/VoI	March 2021- Dec-2021				Jan-23		Grand Total	
No.		VOC reported	% contribution	VOC reported	% contributio	VOC reported	% contribution	VOC reported	% contribution
1	Alpha	156	3.50%	-	-	-		156	0.80%
2	Beta	8	0.20%	-	-	-		8	0.04%
3	Delta & its Sublineages	4027	90.70%	599	4.02%			4626	23.76%
4	Others (ETA/kappa/ pango)	184	4.10%	961	6.45%	77	53.47%	1222	6.27%
5	Omicron of Which	66	1.50%	13319	89.50%	67	46.52%	13452	69.11%
5a	BA 1.1.529	62	93.90.%	1809	13.58%	2	2.98%	1873	13.92%
5b	BA1	4	6.10%	132	0.99%			136	1.01%
5c	BA2	-		9804	74.53%	5	7.46%	9909	73.66%
5d	BA3	-	-	19	0.14%			19	0.14%
5e	BA4	-	-	102	0.76%	0		102	0.75%
5F	BA5	-	-	1132	8.49%			1132	8.41%
	(i) XBB			221	1.65%	60	89.55%	221	1.61%
	Total	4441		14879		144		19464	

^{*}Data received from SSU.









Programmatic Updates

Mental Health Counselling Data (held on 12.02.2023)

No of patients counselled	Cumulative No of patients counselled
07	2807914

1	Karnataka has operationalised State Control Room & District Control Room for real time monitoring, address COWIN portal issues, AEFI queries and media scanning.
02	"Corona Watch" Mobile AP-P- can be downloaded from https://covid19.karnataka.gov.inln this app you can see
	the spots visited by Positive Patients up to 14 days Prior to testing Positive. Also, it shows the nearest First
	Respondent Hospitals and Helpline numbers.
03	During the COVID-19 lockdown period, for assisting public on fever, cold, cough & respiratory Problems
	a unique helpline Number 14410 called "Apthamitra" has been started by Government of Karnataka. 210 lines
	have been reserved for receiving calls of COVID-19.
04	To know the Result of the Covid test using SRF ID, please followthe link-
	https://www.covidwar.karnataka.gov.in/service1

Appeal to Public: Any individual who has been in personal contact with COVID-19 infected person must remain in Home Isolation irrespective of having any symptoms or not. Also, should self-notify if symptomatic to nearest Government Hospital or free call "Aptamitra" Helpline 14410. Follow COVID appropriate behavior such as maintain personal hygiene, wear mask covering both nose and mouth, use tissue paper/handkerchief while coughing or sneezing, frequently wash hands with soap and water or use hand sanitizer, maintain social distance and avoid attending mass social gatherings etc.,

All the Guidelines and Advisories are available at State Health and Family Welfare Department Website:

https://karunadu.karnataka.gov.in/hfw/kannada/Pages/covid-19.aspx

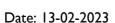
Govt. of Karnataka Official COVID-19 Information Website:

http://covid19.karnataka.gov.in

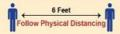
Date: 13-02-2023

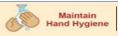
COVID-19 Vaccination Program Information:

District wise COVID-19 vaccination coverage Cumulative till 13.02.2023, 3:30 PM (Source: District wise coverage in CoWIN Portal) Achievement of 12-14 Achievement of 15-17 Achievement Front Line Worker District Achievement Health Care Worker Achievement of 45+ years Total Achievement of 60+ years Total Doses 1st Dose 2nd Dose BBMP 382052 373679 Belagavi Mysore Bellary Tumkur Kalaburgi Vijayapura Dakshina Kannada Dharwad Hassan Bagalkot Mandva Raichur Bangalore Urban Chitradurga Shimoga Davanagere Kolar Haveri Koppa Uttar Kannada Udupi Chikkaballapur Yadgir Bangalore Rura Ramanagara Chikamagalu Gadag Chamarajanaga Kodagu Total







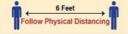





	Districtwise Abstract of COVID-19									
SI. No	District Name	Today's Positives	Total Positives	Today's Discharges	Total Discharges	Total Active Cases	Today's Reported Covid Deaths	Total Covid Deaths	Death due to Non-Covid reasons	
1	Bagalakote	0	41209	0	40840	0	0	369	0	
2	Ballari	0	117397	0	115606	2	0	1787	2	
3	Belagavi	0	101831	0	100823	0	0	1006	2	
4	Bengaluru Rural	0	80386	0	79474	0	0	912	0	
5	Bengaluru urban	11	1877685	10	1860620	74	0	16990	1	
6	Bidar	0	30057	0	29633	0	0	420	4	
7	Chamarajanagara	0	44381	0	43842	0	0	528	11	
8	Chikkaballapura	1	56181	0	55714	4	0	462	1	
9	Chikkamagaluru	0	58084	0	57677	0	0	407	0	
10	Chitradurga	0	46601	0	46359	0	0	242	0	
11	Dakshina Kannada	2	137198	0	135334	2	0	1852	10	
12	Davanagere	0	58183	2	57555	0	0	628	0	
13	Dharwada	0	86397	0	84978	3	0	1409	7	
14	Gadag	0	30698	0	30359	0	0	339	0	
15	Hassana	0	145839	1	144525	3	0	1309	2	
16	Haveri	0	27228	0	26554	0	0	674	0	
17	Kalaburagi	0	77653	0	76762	0	0	891	0	
18	Kodagu	0	50876	0	50519	2	0	354	1	
19	Kolara	1	64233	0	63559	7	0	667	0	
20	Koppala	0	41591	0	41046	0	0	545	0	
21	Mandya	1	102461	0	101746	3	0	712	0	
22	Mysuru	3	234013	3	231429	11	0	2573	0	
23	Raichuru	0	46333	3	45961	3	0	369	0	
24	Ramanagara	0	31328	0	30979	0	0	349	0	
25	Shivamogga	0	84689	0	83533	10	0	1145	1	
26	Tumakuru	0	160878	0	159655	0	0	1223	0	
27	Udupi	0	96458	0	95907	1	0	550	0	
28	Uttara Kannada	0	72054	4	71227	8	0	819	0	
29	Vijayapura	0	41233	0	40711	0	0	522	0	
30	Yadagiri	0	30025	0	29814	0	0	211	0	
31	Others*	0	36	0	33	0	0	3	0	
	Total	19	4073216	23	4032774	133	0	40267	42	

Date: 13-02-2023









Annexure – I

	Today's Discharges						
Sl.No	District Name	Total	Patient Number*				
1	Bagalakote	0	0				
2	Ballari	0	0				
3	Belagavi	0	0				
4	Bengaluru Rural	0	0				
5	Bengaluru Urban	10	4129469 4129490 4129495 4129497 4129498 4129491 4129493 4129526 4129486 4129553				
6	Bidar	0	0				
7	Chamarajanagara	0	0				
8	Chikkaballapura	0	0				
9	Chikkamagaluru	0	0				
10	Chitradurga	0	0				
11	DakshinaKannada	0	0				
12	Davanagere	2	4129484 4129488				
13	Dharwada	0	0				
14	Gadag	0	0				
15	Hassana	1	4129494				
16	Haveri	0	0				
17	Kalaburagi	0	0				
18	Kodagu	0	0				
19	Kolara	0	0				
20	Koppala	0	0				
21	Mandya	0	0				
22	Mysuru	3	4129388 4129430 4129434				
23	Raichuru	3	4129402 4129454 4129516 0				
24	Ramanagara	0					
25	Shivamogga	0	0 0				
26	Tumakuru	0	0				
27	Udupi						
28	Uttara Kannada	4	4129540 4129544 4129545 4129546				
29 30	Vijayapura	0	0				
30	Yadagiri Total	23					
	iotai	23					

^{*} Patient numbers are State P Code

Annexure – 2

Date: 13-02-2023

No COVID-19 Death reported today.



Page **6** of **6**